ENGLISH HOMEWORK – diagrams*

LITERATURE

- 1. Character arcs identify and explain the main events in a character's timeline
- 2. Character trees identify and explain the personality of a character
- 3. Theme maps identify and explain the themes within a text
- 4. Quote analysis identify and explain the significance or meaning of a quote from a character
- 5. Plot summaries identify and illustrate the key events in a plot structure

LANGUAGE

- 6. Word walls research and record related words
- 7. Lhexicon complete the six stages to aid learning of new words
- 8. Literary devices research and record new terminology
- 9. Rhetorical devices research and record new terminology
- 10. Planning complete the six stages to produce a strong essay


Name:

English class:


Tutor group:

• Dia – across, through; graphein – write, mark, draw

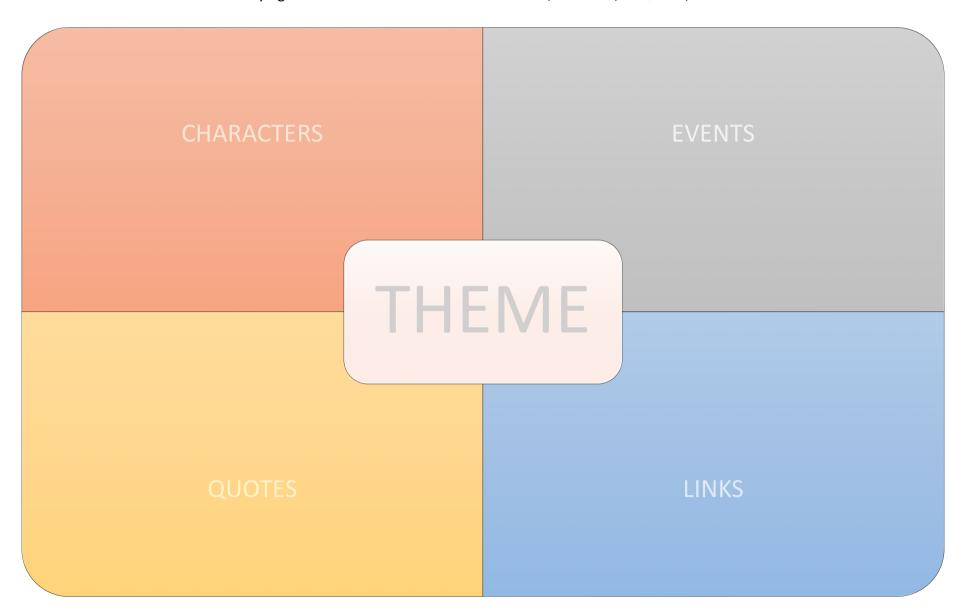
CHARACTER ARC – Fill in the boxes identifying 1. The key event; 2. A related quote; 3. How the character appears at this point



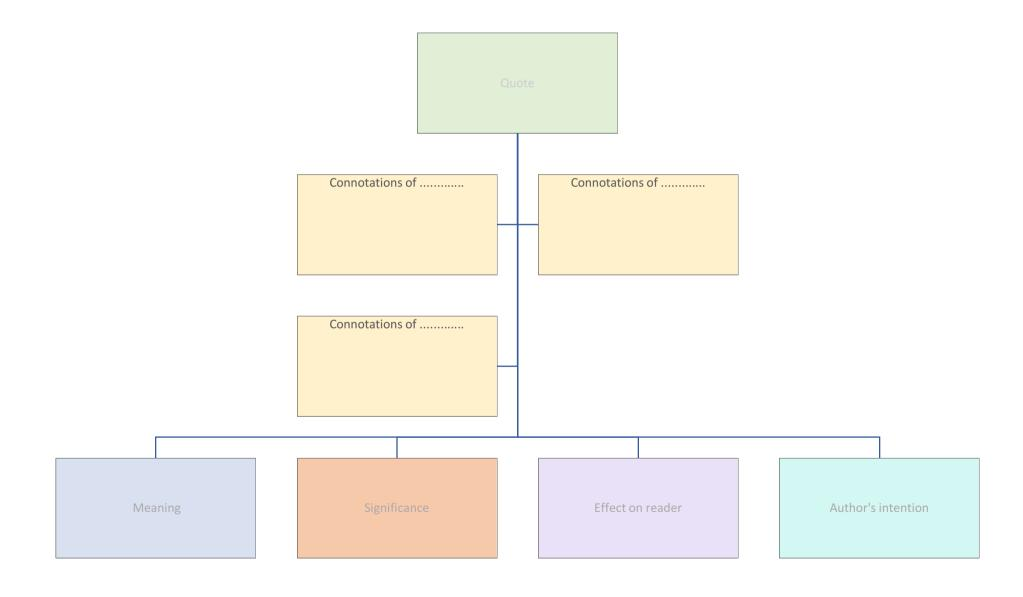
CHARACTER TREE – Fill in the diagram identifying 1. Outward appearances; 2. Internal motivations; 3. Environmental influences; 4. Shaping events



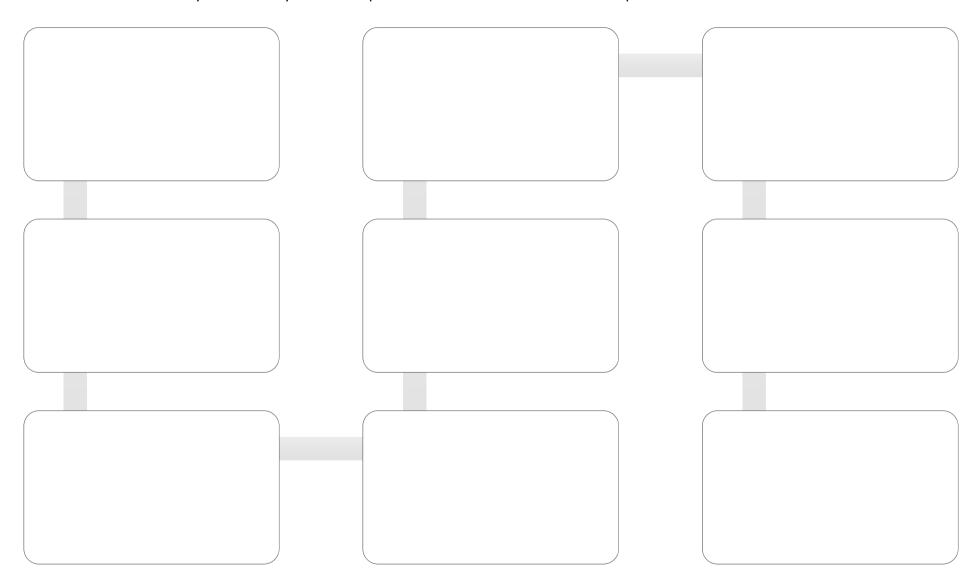
THEME MAP – Fill in the boxes identifying a theme and then related: 1. Characters; 2. Events; 3. Quotes; 4. Links



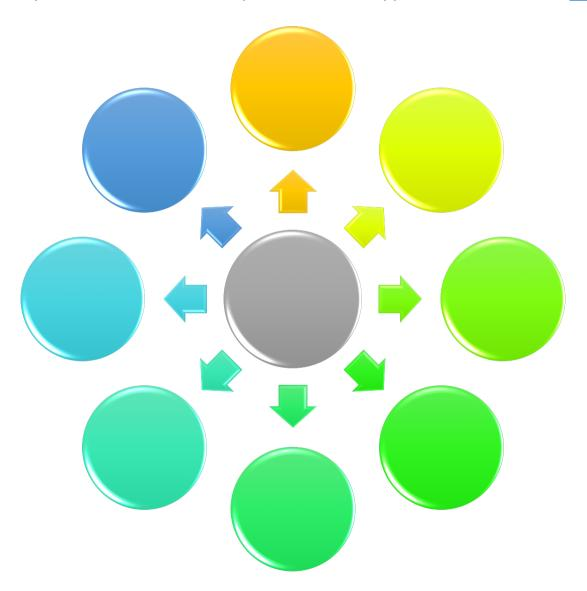
QUOTE ANALYSIS – Fill in boxes with your thoughts on: 1. Connotations; 2. Meaning; 3. Significance; 4. Effect on reader; 5. Author's intention

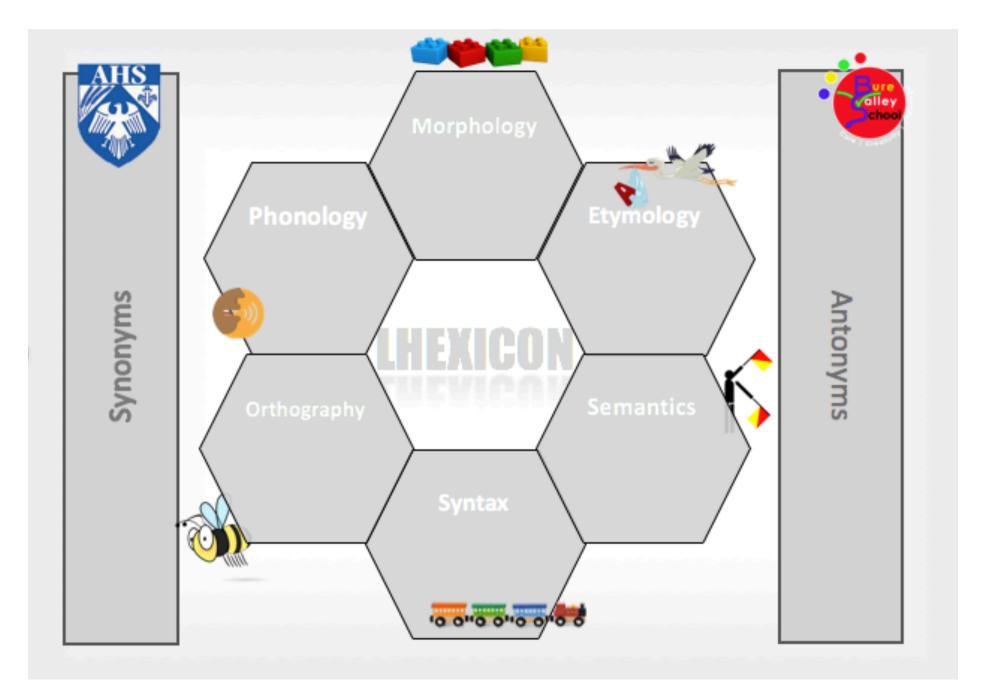


PLOT SUMMARIES – Identify and label key events in a plot structure. Extension: Rank most important moments for different characters.

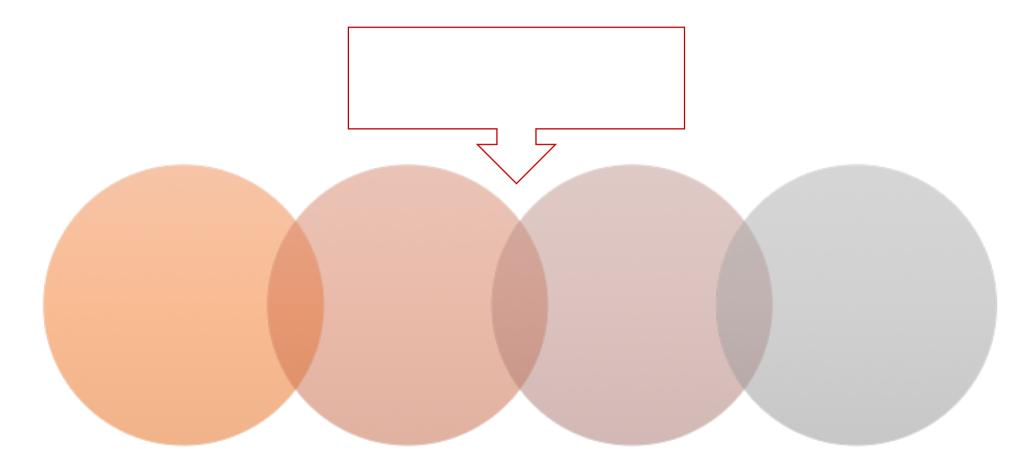


WORD WALLS - Put your key word in the central box and explore words related by prefix, suffix, root, or stem www.etymonline.com

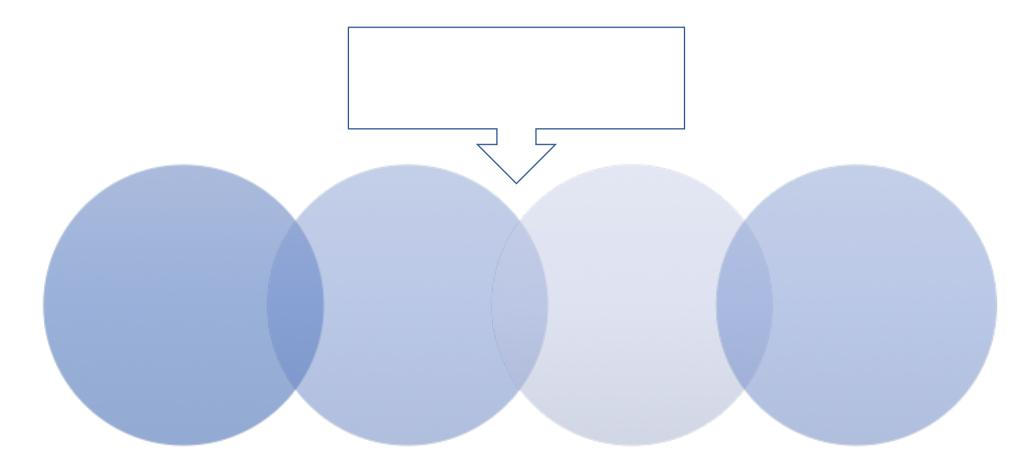




LITERARY DEVICES: Record and research new terminology to include 1. Definition; 2. Purpose; 3. Existing examples; 4. Your own example



RHETORICAL DEVICES: Record and research new terminology to include 1. Definition; 2. Purpose; 3. Existing examples; 4. Your own example



PLANNING: Fill in the boxes to create a thorough plan for a piece of non-fiction writing

